MANDA

# A R T A L E ASOKE - RAMA 9

THE INFINITE FLOW OF LIFE



### THE INFINITE FLOW OF LIFE

#### When the freedom of living belongs to you...

Fast or slow - every moment is within your control,

transcending the flow of life beyond limitation.

Urban living that blends seamlessly with nature

for a complete relaxation experience.

Embrace a new chapter and create memories that tower over all else.

Enrich your being to flow with the rhythm of your heart's desire on this canvas of 'life'.

"Seize each day in a world free from limitations,

which is the true aesthetic of life and the essence of living."



# THE NATURAL WAY OF URBANLIVING

Designed in response to a new generation of family lifestyles, emphasizing individualism, warmth, and tasteful preferences.

From the very first step into the project, you will feel a sense of tranquility, surrounded by a variety of trees in the heart of the city.

Discover a contemporary, well-designed home that blends natural materials into its core design components.

# THE INCOMPARABLE LOCATION MIDST OF RAMA 9

The most precious gift is one that is not available for purchase: "time".

It makes every aspect of your life flow smoothly like a river, gliding through every step you take.

This unique project in the midst of Rama 9 is truly incomparable.





### Convenient travel connections:

- 4 minutes\* to the MRT's Orange
  East Line\*\*
- 5 minutes\* to the Chalong Rat Expressway
- 6 minutes\* to the MRT's Navy Blue
   Line and Cultural Center interchange



#### Lifestyle connections:

- 6 minutes\* to Thong Lor
- 9 minutes\* to Central Rama 9
- 12 minutes\* to EmQuartier



### Leading international schools:

- 5 minutes\* to Regent's International School
- 7 minutes\* to Shrewsbury
   International School Bangkok City
   Campus
- 7 minutes\* to Singapore International School of Bangkok (SISB Pracha Uthit)
- 7 minutes\* to KIS International School



## Leading hospitals in the local area:

- 5 minutes\* to Rama 9 Hospital
- 9 minutes\* to Bangkok Hospital
- 11 minutes\* to Samitivej Hospital

Travel times are approximations based on Google Maps to the Mass Banid Transit Authority of Thailand website


\*\*Expected to be complete and open to the public within 2023 according to the Mass Rapid Transit Authority of Thailand website.

### URBAN LUXURY POOL VILLA

The only place in the heart of Rama 9 with a natural space of more than 3,200 m², seamlessly blending natural living with convenient urban living.

Our unique concept of green space design integrates effortlessly with every living aspect, amidst a diverse range of trees, both large and small, that we offer the freedom to grow naturally.

This purity creates a genuine beauty, untouched by artificial embellishments.



All texts and images are for advertising purposes only, and the company reserves the right to modify the details as specified without prior notice.






Despite residing in the heart of the city, you will be embraced by the clean air from over 370 mature trees, immersing you in a sense of freedom and privacy, connecting you to nature.

With two garden styles: HARMONY FORESTIA and ESTHETIC OF OASIS, both filled with a diverse variety of trees that naturally intertwine, enrich, and flourish. It is akin to an urban forest,

creating a distinctive identity that stands out, while utilizing natural energy from solar cells and homes designed to be ready for electric vehicles (FV)\*





### TO ULTRA ORDINARY AND BEYOND

The essence of living is not just about luxury, but about having a home that fits seamlessly with every lifestyle. We have designed the living space to be adaptable, with a private swimming pool that can serve as a family gathering area or a spa pool for relaxation, complete with 2 exclusive jacuzzi systems.

# LIVING THAT NURTURES LIFE


The definition of holistic living is the state of physical and mental well-being.

Hence, we have designed each living space to harmonize with nature,

featuring private swimming pools for relaxation and a layout aligned with the

north-south direction to capture the natural breeze.

We have integrated passive design principles into each home, including double-volume living rooms to maximize natural light, and large windows that facilitate the circulation of fresh air.



All texts and images are for advertising purposes only, and the company reserves the right to modify the details as specified without prior notice.





# FULLEST SECURITY TO FULFILL SERENITY

a sense of comfort for you and your family, from the project

premises to within the home itself.

This includes features such as double gates and 3-meter-high fences, as well as 2-meter-high railings, strategically designed to shield the project from the outside for the safety of its residents.

Furthermore, the entire project is covered by a CCTV surveillance system a magnetic shock sensor system, and a security team trained to uphold the highest standards.



#### CRESTSIDE CLUB

Every second of relaxation is crucial to rejuvenation within the expansive swimming pool, which is divided into 3 zones, designed to fulfill different needs Whether it is engaging in aquatic workouts, easing fatigue in the spa zone, or spending quality family time in the children's pool, the flexibility of the area allows for seamless transitions between zones and sensations.

### THE EDEN

In this most relaxing of environments, your thoughts can wander freely within the co-working space that is connected to the lobby. Designed to accommodate your private contemplation, it offers a comfortable ambiance similar to working under a tree in a garden. The verdant surroundings of exterior magnolia trees extend gracefully indoors, harmonizing with alternating shades of vibrant and subdued tones while gentle sunlight inspires a natural flow of creativity.

### HIDEAWAY HUB

The central space provides privacy and allows you to spend time in a special area that is intimately connected with nature.

#### **FORCE FIT**

The power of nature helps alleviate fatigue, leaving you refreshed and reinvigorated. Our interior design concept employs materials made from wood and stone, offering a harmonious sensation. Emulating an exclusive experience of exercising in a private, tranquil resort, complete with comprehensive workout equipment.

#### FLOW EVER POOL

Every second of relaxation is catered to with this expansive pool. Designed with spaciousness in mind, the pool is divided into three zones, each catering to the preferences of users. Whether it's exercising in the pool, rejuvenating in the spa zone, or spending quality family time with the children in the kids' area, the pool allows for freedom in every use.

#### KIDS CLUB

Growing amidst nature's uninterrupted beauty, the playroom simulating hill slopes enables children to climb, explore, and learn, fostering muscular development and strength. This versatile recreational area also supports a range of activities, promoting all-round childhood development, all of which is set against a design aligned with nature and vibrant green tones that is cheerfully stimulating.



### ONE WITH THE NATURE

This first-of-its-kind biophilic design concept goes beyond incorporating nature into architecture, blending individualism with spaces, and allowing every life to draw strength from nature. Tailoring the functional aspects of the home to meet specific needs, enhancing quality of life and creating invaluable, enduring memories.







# ARCHE\*

Usable Areas : 335 sq.m Land Areas : 42 sq.wa

- 3 Bedrooms (Penthouse Master Bedroom)
- 5 Bathrooms
- 6.7 M. Double Volume Living Room (Pool Scene)
- Luxury Pool with Jacuzzi
- Family Room
- Kitchen & Pantry
- Maid's room with bathroom
- 3 Parking space
- Lift

VILLA

### 6.7 M. DOUBLE VOLUME LIVING ROOM

# ARCHE\*

Flowing water and a gentle breeze are conveyed through a serene design concept, with a soothing tone-on-tone palette that plays on various shades to create a tranquil atmosphere, enveloped in soft-toned wooden materials. The walls adorned with patterns mimicking the movement of the wind are enhanced by the airy ambiance of the double volume ceiling and the liberating feeling brought about by natural light. The result is a space that is vibrant, constantly in motion, and full of life.





MASTER PENTHOUSE BEDROOM

#### VILLA ARCHE\*

Tranquility blends with the special area on the spacious terrace by the private pool. \_\_\_

The private pool enables residents to relax and unwind, featuring flowing water and a jacuzzi system. \_\_



A dedicated laundry area conveniently located near the maid's room enhances privacy for the homeowners.

An exclusive area for special family moments, seamlessly connecting every function with a lofty double living space reaching 6.7 meters in height.

Get closer to nature with specially made glass windows that let in natural light and the lush greenery outside, seamlessly transitioning from outdoors to indoors.

1<sup>st</sup> FLOOR



that offer ample natural light and increase

Upgrade your aesthetics with the unique corner window.

The floating floor space is designed for versatility, allowing customization to fit your needs, such as family room or study room functions.

MEZZANINE FLOOR

# ARCHE\*

Bedroom with en-suite bathroom \_

and walk-in closet.

Bedroom with en-suite bathroom and walk-in closet.

- Customizable space according to preference.

2<sup>nd</sup> FLOOR

Large walk-in closet. \_\_\_

The pocket garden adds green space for bathrooms, dressing rooms, and also allows abundant natural light to flow into the space.

Spacious 'His & Her' master bathroom with a multi-use balcony.

Ultimate relaxation with a huge master penthouse bedroom covering the entirety of the 3<sup>rd</sup> floor.

- Customizable space to your preference.

3<sup>rd</sup> FLOOR





Usable Areas : 434 sq.m Land Areas : 50 sq.wa

- 3 Bedrooms (Penthouse Master Bedroom)
- 6 Bathrooms
- 6.7 M. Double Volume Living Room (Pool Scene)
- Luxury Pool with Jacuzzi
- Family Room
- Kitchen & Pantry
- Maid's room with bathroom
- 3 Parking space
- Lift

# APEX\*

Every step of your life has brought you to this peak, where architectural characters of distinction synchronize with the definitive living for every lifestyle

The interior space is designed to accommodate diverse uses from family activities

to socializing with friends. The color contrast adds more dynamic and vibrancy to your ideal living





6.7 M. DOUBLE VOLUME LIVING ROOM



MASTER
PENTHOUSE
BEDROOM



A spacious terrace with a private pool for esthetic socializing.

The private pool for residents to unwind and relax with flowing water and a jacuzzi system. —

A foyer area welcoming you and transitioning your day into a state of relaxation.



Enhance your connection with nature through the specially made large windows designed to bring in more natural light.

A special space for family moments, customizable for every function with a grand double-living room with 6.7 meters high ceilings.

Maid's room is thoughtfully designed for added privacy for homeowners.

 $1^{st}$  FLOOR



 The pocket garden adds green space for bathrooms, dressing rooms, and also allows abundant natural light to flow into the space.

Transform the floating floor space according to your desires, including family room, party room, or study room functions, with a view of the home's central space.

MEZZANINE FLOOR



Large walk-in closet. Spacious 'His & Her' master bathroom with a multi-use balcony. \_ The spacious penthouse master bedroom is the ultimate relaxation location. Workspace or reading area within the bedroom. 3<sup>rd</sup> FLOOR

ov – Tuno Villa B





Usable Areas : 546 sq.m Land Areas : 60 sq.wa

- 4 Bedrooms (Penthouse Master Bedroom)
- 7 Bathrooms
- 6.7 M. Double Volume Living Room (Pool Scene)
- Luxury Pool with Jacuzzi
- Family Room
- Kitchen & Pantry
- Maid's room with bathroom
- 4 Parking space
- Lift

# DOUBLE VOLUME

# AMPLE\*

Experience the epitome of luxurious living within the grandest home, meticulously crafte to the highest level in the style of a Gentleman's Club, yet still exuding a warm ambiance through the use of natural materials, including walnut wood and soft stone walls. Adorning every moment with ceaseless perfection.





FAMILY ROOM



SCENIC BEDROOM



# AMPLE\*

The spacious terrace with a private pool for esthetic socializing.

Get even closer to nature through
the specially designed, large windows that enable
natural light to flow into the room, as well as the lush
greenery that seamlessly transitions from the outside
to the interior. Enjoy additional relaxation
with the unique corner windows.

Rejuvenate and unwind with your own private pool,
where you can bask in the tranquility provided
by the soothing waters and jacuzzi.

Enter through the welcoming foyer, transitioning seamlessly into a mode
of relaxation and comfort.




Experience the convenience of a Thai kitchen and laundry area that preserves

the internal ambiance by preventing cooking aromas from spreading.

 Discover a special space designed for those precious family moments, seamlessly connected and expansive with the double living space with ceilings of up to 6.7 meters.

The maid's quarters are a private space, enhancing the homeowner's sense of privacy and exclusivity.

1<sup>st</sup> FLOOR



Embrace nature even more closely with large glass windows that fill the home with light.



The pocket garden adds green space for bathrooms and captures ample natural light.

The elevated floor space is designed for versatile use, such as a family room or study room, depending on your preference.

MEZZANINE FLOOR

anla – Tuna Villa C

The indicated area dimensions are approximate, and the positioning of columns and layout of usable spaces depend on the placement and location of each room. The arrangement of furniture and proportions, as well as various details, are merely illustrative of the layout and intended for advertising purposes. The company reserves the right to make changes to details without prior notice.

VILLA

Experience complete relaxation with a spacious master bathroom featuring windows that open to welcome natural light from the outside.

Dedicated workspace or reading area within the bedroom. \_



The pocket garden adds a touch of greenery to the bathroom and captures ample natural light.

Intuitive walk-in closet.

Large walk-in closet.

- Unparalleled esthetic relaxation through the spacious Penthouse Master Bedroom.

2<sup>nd</sup> FLOOR

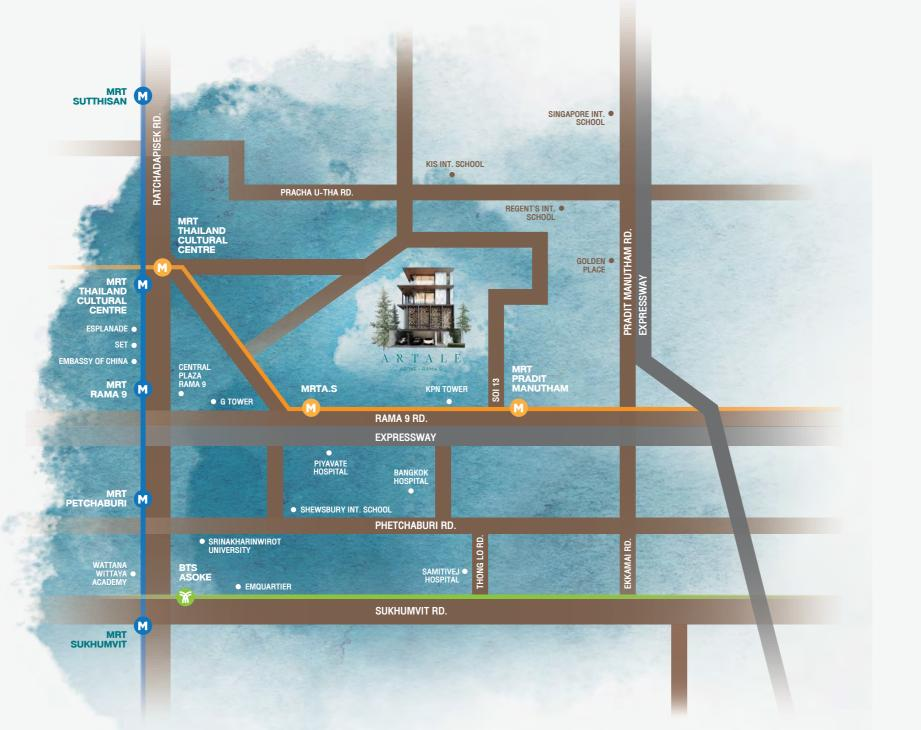


A pocket garden that adds green space and invites natural light from the outside in.

A pocket garden that adds green space and invites natural light from the outside in.

Intuitive walk-in closet.

3<sup>rd</sup> FLOOR





#### Convenient travel connections:

- 4 minutes\* to the MRT's Orange East Line\*\*
- 5 minutes\* to the Chalong Rat Expressway
- 6 minutes\* to the MRT's Navy Blue Line and Cultural Center interchange

#### Lifestyle connections:

- 6 minutes\* to Thong Lor
- 9 minutes\* to Central Rama 9
- 12 minutes\* to EmQuartier

#### Leading international schools:

- 5 minutes\* to Regent's International School
- 7 minutes\* to Shrewsbury International School Bangkok City Campus
- 7 minutes\* to Singapore International School of Bangkok (SISB Pracha Uthit)
- 7 minutes\* to KIS International School

#### Leading hospitals in the local area:

- 5 minutes\* to Rama 9 Hospital
- 9 minutes\* to Bangkok Hospital
- 11 minutes\* to Samitivej Hospital

BTS LINES

MRT BLUE LINESMRT ORANGE LINES\*\*

\*Travel times are approximations based on Google N

### FACT SHEET

ı		2		
			學	
í	2	á	9	e.



Project type	Townhouses (twin) and single townhouses,
	three stories high, with an elevated level.
	Villa ARCHE* 335 sqm.
	Villa APEX* 434 sqm.
	Villa AMPLE* 546 sqm.
Land area	168 m <sup>2</sup> to 296 m <sup>2</sup>
Total units	87



Facilities FLOW EVER POOL, KID CLUB, HIDEAWAY HUB Security system Double gate with access control system, 24/7 CCTV surveillance system, CCTV cameras around the house at 3 locations, installation of anti-theft signal system with magnetic and shock sensors on every floor. Leading international Regent's International School schools, including

- Shrewsbury International School Bangkok City Campus
- KIS International School
- Singapore International School of Bangkok (SISB Pracha Uthit)

are Mr. Thanalak Nanthawanaworasiri and Mr. Sterm Sakdaphong. The project is situated on Rama 9, Soi 13, Khwaeng Bang Kapi, Khet Huai Khwang, Krung Thep Maha Nakhon. The land title deed is number 131, Bang Kapi Subdistrict, Huai Kwang District, Bangkok (currently subdivided and sold). The project area includes a central area of approximately 32000m2 – 1600m2 – 150720m2. The public utilities and services include roads, drainage systems, sidewalks, project fencing, public gardens, pocket gardens, and underground electrical systems throughout the project. Construction started around October 2022 and is expected to be completed by June 2025. The land is encumbered with Siam Commercial Bank Public Company Limited and can be transferred immediately upon completion and full payment.



THE
INCOMPARABLE
LOCATION
MIDST OF RAMA9